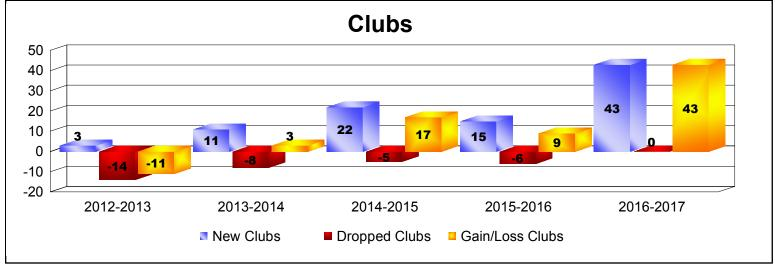
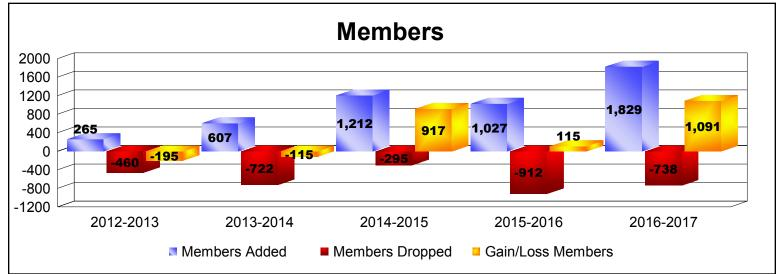
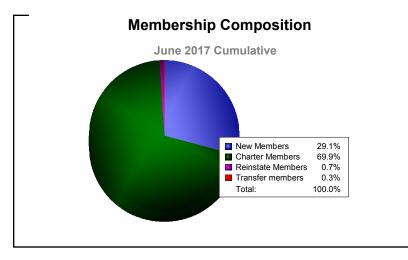
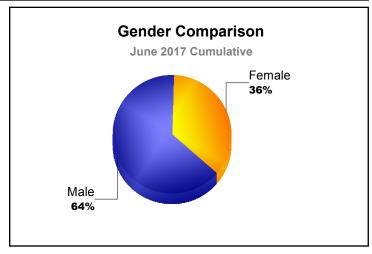
District 383 As of June 2017 Cumulative

Year	New Clubs	Dropped Clubs	Gain/ Loss Clubs	New Members	Charter Members	Reinstate Members	Transfer Members	Total Member Added	Total Members Dropped	Gain/ Loss Members
2012-2013	3	-14	-11	172	88	1	4	265	-460	-195
2013-2014	11	-8	3	260	338	1	8	607	-722	-115
2014-2015	22	-5	17	500	699	5	8	1212	-295	917
2015-2016	15	-6	9	470	518	28	11	1027	-912	115
2016-2017	43	0	43	532	1278	13	6	1829	-738	1091
Average	19	-7	12	387	584	10	7	988	-625	363









MBR0065 Page 1 of 1 7/21/2017 12:51:16PM